Door Furniture







ARCHITECTURAL

As a brand, Sabre Hardware has been a part of the architectural construction supply landscape for over 40 years. Originally launched by Specialty Hardware in Sydney, Sabre became part of the familyowned Access Hardware Group in 2010, facilitating more product investment and development to meet changing market demands.

Our strategic partnerships with manufacturers in the United States, China, Taiwan and Australia have been a cornerstone of our ability to meet customer needs. We will continue to invest in these partnerships to deliver on our mission statement; to always strive to offer quality hardware solutions at the right price. Before a product is branded Sabre, it is rigorously tested to ensure it meets market expectations.

The Sabre product range covers common product categories such as door controls, locksets, entrance handles, general hardware and commercial washroom equipment. Sabre branded products are dispatched daily to all states and territories around Australia.



1-4 Adjustable Spring Strength



4-6 Adjustable Spring Strength



2-4 Position Spring Strength



90° Hold Open



2-5 Adjustable Spring Strength



105° Hold Open



3 Fixed Strength



Back Check



3-5 Adjustable Spring Strength



Delayed Action



3-6 Adjustable Spring Strength



Parallel Arm Bracket



4 Fixed Strength



Made in the USA



10 Year Mechanical Warranty



Made from 304 Stainless Steel



5 Year Mechanical Warranty



AS1428.1 Compliant



Door Furniture

R53 Lever on Rose R65 Lever on Rose Lever on Rose Accessories Narrow Plate Square End Furniture Wide Plate Square End Furniture

53MM ROUND ROSE

LEVER ON ROSE

SUITABLE FOR USE IN COMMERCIAL AND RESIDENTIAL APPLICATIONS

Making a statement doesn't get any easier when selecting from the Sabre R53 Series Stainless Steel designer range of levers and accessories. The range provides a generous selection of designs for both commercial and residential applications including options for accessible compliance. Engineered to exceed 500,000 cycles gives the end user peace of mind knowing their purchase is backed by a 10 year mechanical warranty. The R53 Series is made from durable and low maintenance 304 stainless steel which is aesthetically appealing for the home or office. The rose size has carefully been considered to be matched with industry leading brands of commercial mortice locks and combined with Sabre's high quality tubular latches and privacy bolts.

- 53mm diameter x 10mm rose
- Non handed (site adjustable)
- Suitable for doors between 34mm to 50mm in thickness
- Tested for durability for up to 500,000 cycles














Lever Designs









H03



H04



H05



S06



S07



Privacy Set

- Push on rose provides concealed fixing for both internal and external levers
- Designed for use with tubular latches and mortise locks with a minimum 45mm backset
- Suitable for use in residential applications



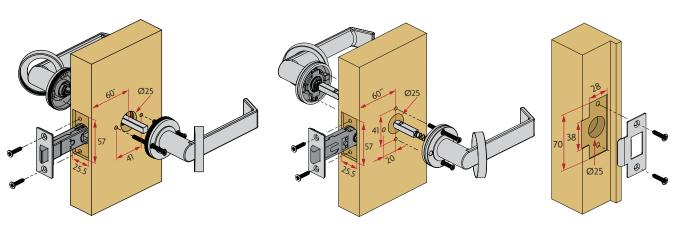


DOOR PREP

LEVER SET

PRIVACY SET

STRIKE PLATE



R53 H01 - Hollow



130

CODE

SAB-LS-R53-H01 (Lever) SAB-PS-R53-H01 (Privacy)

FINISH

SSS - Satin Stainless Steel BK - Black

DETAILS

- Lever Set includes set of levers, 2x50mm, 2x65mm fixing screws
- Privacy Set includes set of levers, privacy latch, privacy pin, 2 split spindles and springs, strike plate and 2x50mm, 2x65mm fixing screws.

R53 H02 - Hollow



130

CODE

SAB-LS-R53-H02 (Lever) SAB-PS-R53-H02 (Privacy)

FINISH

SSS - Satin Stainless Steel BK - Black

- Lever Set includes set of levers, 2x50mm, 2x65mm fixing screws
- Privacy Set includes set of levers, privacy latch, privacy pin, 2 split spindles and springs, strike plate and 2x50mm, 2x65mm fixing screws.



R53 H03 - Hollow



CODE

SAB-LS-R53-H03 (Lever) SAB-PS-R53-H03 (Privacy)

FINISH

SSS - Satin Stainless Steel BK - Black

DETAILS

- Lever Set includes set of levers, 2x50mm, 2x65mm fixing screws
- Privacy Set includes set of levers, privacy latch, privacy pin, 2 split spindles and springs, strike plate and 2x50mm, 2x65mm fixing screws.

R53 H04 - Hollow



CODE

SAB-LS-R53-H04 (Lever) SAB-PS-R53-H04 (Privacy)

FINISH

SSS - Satin Stainless Steel BK - Black

DETAILS

- Lever Set includes set of levers, 2x50mm, 2x65mm fixing screws
- Privacy Set includes set of levers, privacy latch, privacy pin, 2 split spindles and springs, strike plate and 2x50mm, 2x65mm fixing screws.

R53 H05 - Hollow



CODE

SAB-LS-R53-H05 (Lever) SAB-PS-R53-H05 (Privacy)

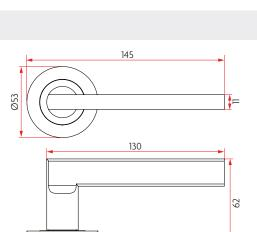
FINISH

SSS - Satin Stainless Steel BK - Black



DETAILS

- Lever Set includes set of levers,
 2x50mm, 2x65mm fixing screws
- Privacy Set includes set of levers, privacy latch, privacy pin, 2 split spindles and springs, strike plate and 2x50mm, 2x65mm fixing screws.



145

130

148

62

20

53

R53 S06 - Solid



130

CODE

SAB-LS-R53-S06 (Lever) SAB-PS-R53-S06 (Privacy)

FINISH

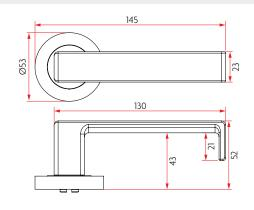
SSS - Satin Stainless Steel **BK -** Black

DETAILS

- Lever Set includes set of levers, 2x50mm, 2x65mm fixing screws
- Privacy Set includes set of levers, privacy latch, privacy pin, 2 split spindles and springs, strike plate and 2x50mm, 2x65mm fixing screws.

R53 S07 - Solid





CODE

SAB-LS-R53-S07 (Lever) SAB-PS-R53-S07 (Privacy)

FINISH

SSS - Satin Stainless Steel BK - Black

- Lever Set includes set of levers, 2x50mm, 2x65mm fixing screws
- Privacy Set includes set of levers, privacy latch, privacy pin, 2 split spindles and springs, strike plate and 2x50mm, 2x65mm fixing screws.

65MM ROUND ROSE

LEVER ON ROSE

SUITABLE FOR USE IN COMMERCIAL AND RESIDENTIAL APPLICATIONS

When you require quality door furniture for your project or home it's difficult to go past the Sabre R65 lever on rose door furniture. Taking quality to the next level all R65 roses are manufactured from solid investment cast stainless steel with concealed fixing, satisfying those seeking the finer details of design and security and also offering AS1428 compliancy. Whilst the quality of the R65 lever on rose was to meet the needs of commercial applications, the 65mm rose diameter boasts the advantage of installation on new and existing residential doors with complimenting privacy sets. The Sabre R65 lever rose furniture can be combined with industry leading commercial mortice locks or Sabre's high quality tubular latches and privacy bolts. When it comes to matching accessories, you can choose from the wide selection of Sabre R53 round rose accessories.

- 65mm diameter x 10mm rose
- Non handed (site adjustable)
- Suitable for doors between 34mm to 50mm in thickness
- Tested for durability for up to 500,000 cycles



H01











Lever Designs











Privacy Set

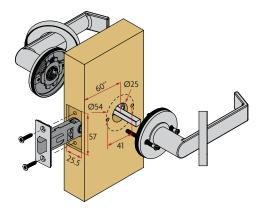
- Push on rose provides concealed fixing for both internal and external levers
- Designed for use with tubular latches and mortise locks with a minimum 45mm backset
- Suitable for use in residential applications



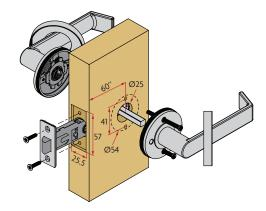


DOOR PREP

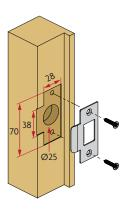
LEVER SET



PRIVACY SET



STRIKE PLATE



R65 H01 - Hollow



- **DETAILS** • Lever Set - includes set of levers, 2x50mm, 2x65mm fixing screws
- Privacy Set includes set of levers, privacy latch, privacy pin, 2 split spindles and springs, strike plate and 2x50mm, 2x65mm fixing screws.

Ø65

CODE

SAB-LS-R65-H01 (Lever) SAB-PS-R65-H01 (Privacy)

FINISH

SSS - Satin Stainless Steel

R65 S06 - Solid



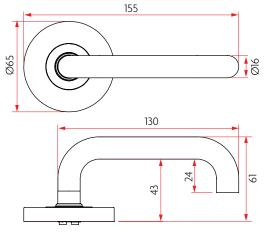
SAB-LS-R65-S06 (Lever) SAB-PS-R65-S06 (Privacy)

FINISH

SSS - Satin Stainless Steel

DETAILS

- Lever Set includes set of levers, 2x50mm, 2x65mm fixing screws
- Privacy Set includes set of levers, privacy latch, privacy pin, 2 split spindles and springs, strike plate and 2x50mm, 2x65mm fixing screws.



153

130

43



R65 S07 - Solid



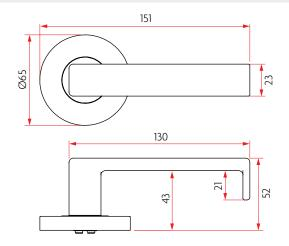
CODE

SAB-LS-R65-S07 (Lever) SAB-PS-R65-S07 (Privacy)

FINISH

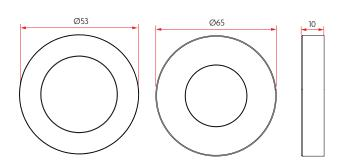
SSS - Satin Stainless Steel

- Lever Set includes set of levers, 2x50mm, 2x65mm fixing screws
- Privacy Set includes set of levers, privacy latch, privacy pin, 2 split spindles and springs, strike plate and 2x50mm, 2x65mm fixing screws.



R53/R65 Blank Rose





CODE

SAB-BR-R53 (as shown) SAB-BR-R65

FINISH

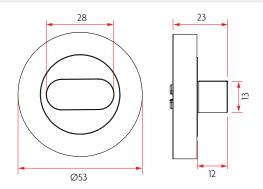
SSS - Satin Stainless Steel BK - Black

DETAILS

- Includes 2x 50mm, 2x 65mm.
- 41mm fixing centres

R53 Standard Turn Snib





CODE

SAB-STS-R53

FINISH

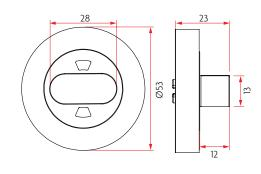
SSS - Satin Stainless Steel BK - Black

DETAILS

- Non handed
- 4 x 16mm fixing screws
- 6.5mm x 45mm tail piece

R53 Indicating Turn Snib





CODE

SAB-ITS-R53

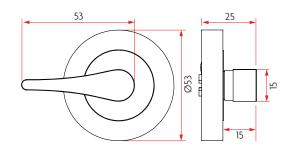
FINISH

SSS - Satin Stainless Steel BK - Black

- Indicates red when door is locked
- Non handed
- 4 x 16mm fixing screws
- 45mm x 6mm tail piece

R53 Accessible Turn Snib





CODE

SAB-ATS-R53

FINISH

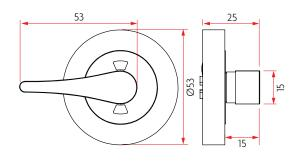
SSS - Satin Stainless Steel BK - Black

DETAILS

- Non handed
- 4 x 16mm fixing screws
- 6.5mm x 45mm tail piece

R53 Indicating Accessible Turn Snib - RH





CODE

SAB-IAT-R53-RH

FINISH

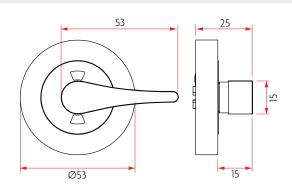
SSS - Satin Stainless Steel BK - Black

DETAILS

- Suits left hand functioned locks
- Indicates red when locked
- Indicates green when unlocked
- 45mm x 6mm tail piece
- 4 x 16mm fixing screws

R53 Indicating Accessible Turn Snib - LH





CODE

SAB-IAT-R53-LH

FINISH

SSS - Satin Stainless Steel BK - Black

- Suits right hand functioned locks
- Indicates red when locked
- Indicates green when unlocked
- 45mm x 6mm tail piece
- 4 x 16mm fixing screws



R53 Emergency Slotted Turn



©14 15 15 15

CODE SAB-EST-R53

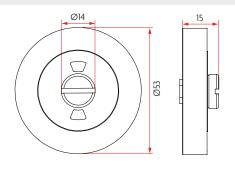
DETAILS4 x 16mm fixing screws

FINISH

SSS - Satin Stainless Steel BK - Black

R53 Indicating Emergency Slotted Turn





CODE

SAB-IES-R53

FINISH

SSS - Satin Stainless Steel

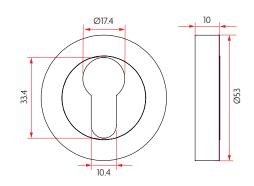
BK - Black

DETAILS

- Emergency slot for emergency opening
- Non handed
- Indicates red when locked
- Indicates green when unlocked
- 4 x 16 fixing screws

R53 Euro Cylinder Escutcheon





CODE SAB-ECE-R53

DETAILS4 x 16mm fixing screws

FINISH

SSS - Satin Stainless Steel BK - Black

R53 Oval Cylinder Escutcheon



CODE

SAB-OCE-R53

DETAILS

4 x 16mm fixing screws

FINISH

SSS - Satin Stainless Steel BK - Black

Tubular Latch 60mm



CODE

SAB-TL-60-T SAB-TL-60-D

FINISH

SSS - Satin Stainless Steel

DETAILS

- 60mm backset
- includes solid 7.6mm x 75mm spindle, T or D shaped strike plate and fixing screws

Tubular Privacy Latch 60mm



CODE

SAB-PL-60-T SAB-PL-60-D

FINISH

SSS - Satin Stainless Steel

DETAILS

- 60mm backset
- includes privacy pin, 2 splint spindles with springs, T or D shaped strike plate and fixing screws

Tubular Privacy Bolt 60mm



CODE

SAB-PB-60

FINISH

SSS - Satin Stainless Steel

- 60mm backset
- suits 6.5mm flat and 4.5mm star tail pieces
- includes a flat strike plate



T Strike Plate

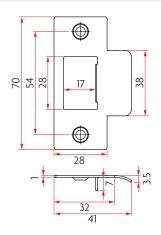


CODE

SAB-LS-T-STRIKE-SSS

FINISH

SSS - Satin Stainless Steel



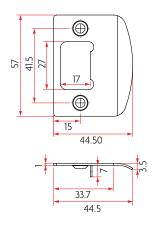
D Strike Plate



CODE

SAB-LS-D-STRIKE-SSS

FINISH



FOR USE WITH COMMERCIAL SHORT BACKSET MORTICE LOCKS

Sabre Narrow Plate Furniture has been engineered and manufactured from high quality materials and machining processes. The narrow plate design allows it to be combined with many of Australia's leading brands of commercial short backset mortice locks. The lever design and accessible turn snib meet AS1428.1 design requirements. Many hours of testing has gone into developing the product ensuring it can withstand the heavy demands of high use commercial doors. The range includes multiple plate options both external and internal for secure back to back fixing.


- Plate size 185mm x 26mm x 12mm
- Suitable for doors between 35 and 50mm in thickness
- Tested for durability for up to 300,000 cycles
- Non handed lever
- Back to back fixing



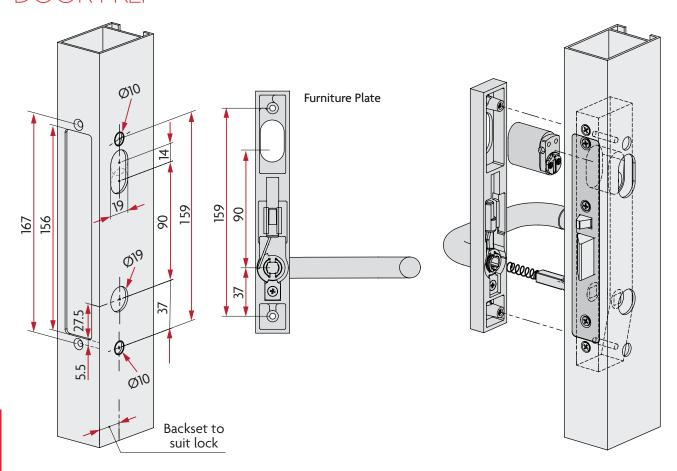








DOOR PRFP





Concealed Fix Plate Only



CODE SAB-NSS-CPO **DETAILS**

2 x M4 x 65mm fixing screws

FINISH

SS - Satin Stainless Steel

Concealed Fix Cylinder Hole Only



CODE SAB-NSS-CCO **DETAILS**

2 x M4 x 65mm fixing screws

FINISH

SS - Satin Stainless Steel

Concealed Fix Lever Only

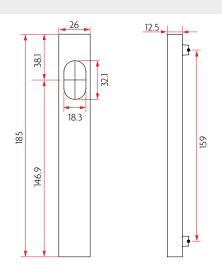


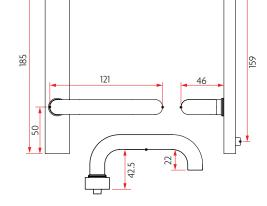
CODE SAB-NSS-CLO-H01 DETAILS

2 x M4 x 65mm fixing screws

FINISH

SS - Satin Stainless Steel





17

Concealed Fix Cylinder Lever



CODE

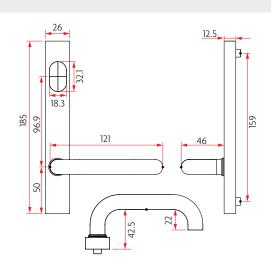
SAB-NSS-CCL-H01

FINISH

SS - Satin Stainless Steel

DETAILS

2 x M4 x 65mm fixing screws



Concealed Fix Emergency Lever



CODE

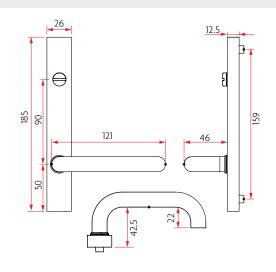
SAB-NSS-CEL-H01

FINISH

SS - Satin Stainless Steel

DETAILS

- Emergency slot for emergency opening
- 2 x M4 x 65mm fixing screws



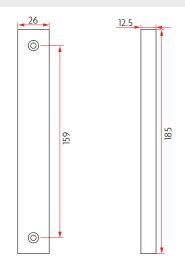
Visible Fix Plate Only



CODE

SAB-NSS-VPO

FINISH





Visible Fix Cylinder Hole Only

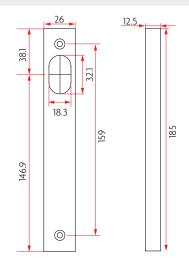


CODE

SAB-NSS-VCO

FINISH

SS - Satin Stainless Steel



Visible Fix Turn Only



CODE

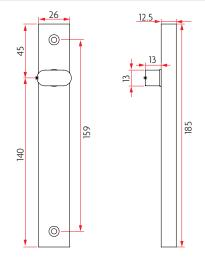
SAB-NSS-VTO

DETAILS

45mm x 6mm tail piece

FINISH

SS - Satin Stainless Steel



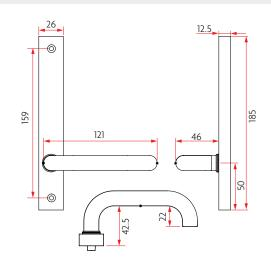
Visible Fix Lever Only



CODE

SAB-NSS-VLO-H01

FINISH



Visible Fix Cylinder Lever

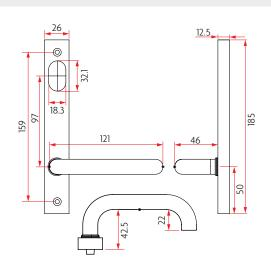


CODE

SAB-NSS-VCL-H01

FINISH

SS - Satin Stainless Steel



Visible Fix Turn Lever



DETAILS

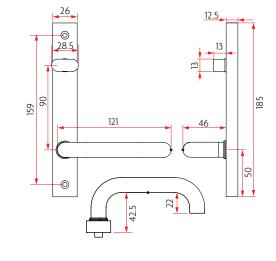
45mm x 6mm tail piece

CODE

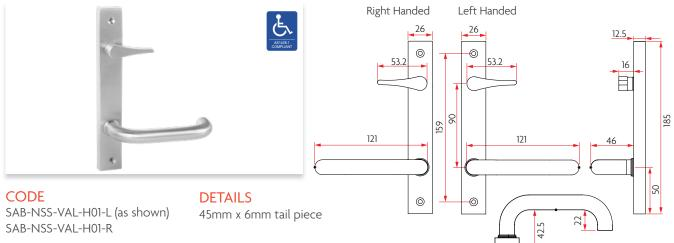
SAB-NSS-VTL-H01

FINISH

SS - Satin Stainless Steel



Visible Fix Accessible Lever



FINIISL



FOR USE WITH COMMERCIAL MORTICE LOCKS

The Sabre range of high quality investment cast stainless steel wide plate furniture combines functionality and durability. Tested and designed to withstand commercial and industrial applications with a variety of plate options to choose from. Stainless steel is the preferred choice as there is no requirement for further plating processes that can be found harmful to the environment.

Sabre wide plate furniture can be used with most leading brands of commercial mortice locks and can be used in the majority of retro-fit situations..

- Plate size 168mm x 48mm x 11.5mm
- Suitable for doors between 34mm and 50mm in thickness
- Non-handed lever (accessible turn functions are handed)
- Tested for durability for up to 500,000 cycles
- Manufactured from 304 grade stainless steel



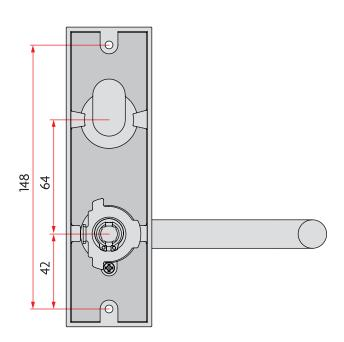


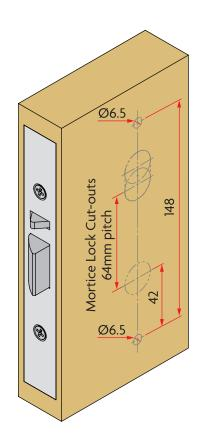






DOOR PREP





Concealed Fix Plate Only



CODE

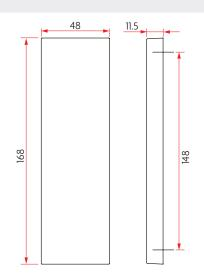
SAB-WPS-CPO

FINISH

SS - Satin Stainless Steel

DETAILS

2 x 50mm, 2 x 65mm fixings screws



Concealed Fix Cylinder Only



CODE

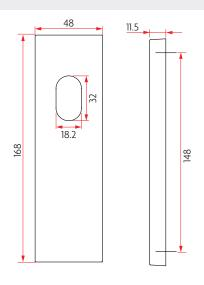
SAB-WPS-CCO

FINISH

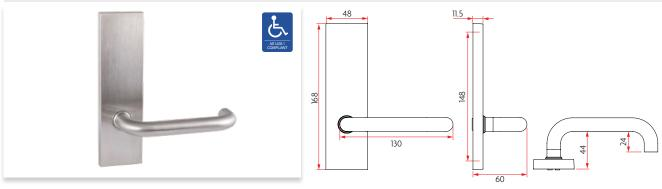
SS - Satin Stainless Steel

DETAILS

2 x 50mm, 2 x 65mm fixings screws



Concealed Fix Lever Only



CODE

SAB-WPS-CLO-H01

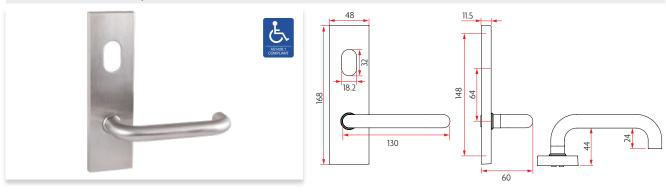
DETAILS

2 x 50mm, 2 x 65mm fixings screws

FINISH



Concealed Fix Cylinder Lever



CODE

SAB-WPS-CCL-H01

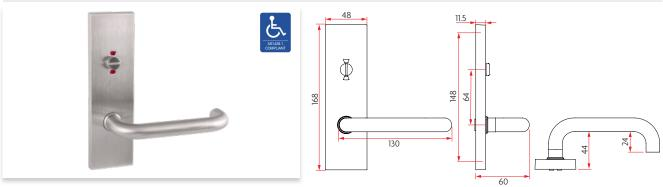
DETAILS

2 x 50mm, 2 x 65mm fixings screws

FINISH

SS - Satin Stainless Steel

Concealed Fix Indicating Emergency Lever



CODE

SAB-WPS-CIE-H01 SAB-WPS-CIE-D-H01

FINISH

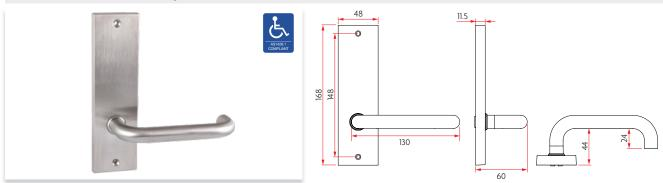
SS - Satin Stainless Steel

DETAILS

- Emergency slot for emergency opening
- Indicates red when locked
- Indicates green when unlocked
- 45mm x 6mm tail piece
- 2 x 50mm, 2 x 65mm fixings screws

CIE-H01 for use with Lockwood Synergy, Selector and Legge 990MF mortice locks and other commercial quality mortice locks with a greater than 45° turn rotation. CIE-D-H01 for use with Dormakaba 2600 and 2900 mortice locks.

Visible Fix Lever Only



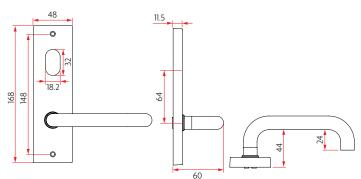
CODE

SAB-WPS-VLO-H01

FINISH

Visible Fix Lever and Cylinder





CODE

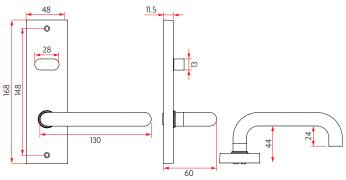
SAB-WPS-VCL-H01

FINISH

SS - Satin Stainless Steel

Visible Fix Turn Lever





CODE

SAB-WPS-VTL-H01

FINISH

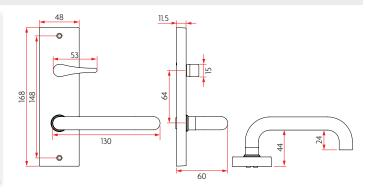
SS - Satin Stainless Steel

DETAILS

45mm x 6mm tail piece

Visible Fix Lever and Accessible Turn





CODE

SAB-WPS-VAL-H01-L (as shown) SAB-WPS-VAL-H01-R

FINISH

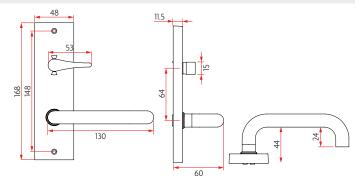
SS - Satin Stainless Steel



- LH: Suits right hand functioned locks
- RH: Suits left hand functioned locks
- 45mm x 6mm tail piece

Visible Fix Indicating Accessible Lever





CODE

SAB-WPS-VIA-H01-L (as shown) SAB-WPS-VIA-H01-R

FINISH

SS - Satin Stainless Steel

- Indicates red when locked
- Indicates green when unlocked
- LH: Suits right hand functioned locks
- RH: Suits left hand functioned locks
- 45mm x 6mm tail piece

